
TRANSPORTATION REVENUE OPTIONS COMMISSION









AGENDA

- 1. Meeting Objectives
- 2. Commission Chair's Opening Remarks
- 3. Schedule/Milestones
- 4. Strategic Funding Proposal Update and Review
- 5. Briefing
 - Modernization and Efficiencies (PennDOT Executive Staff)
- 6. Draft Document Update and Review
 - TROC Member Review Process
 - Review and Comment Schedule

- 7. Meeting Summary and Public Comments
- 8. Commission Chair's Closing Remarks
- 9. Next Meeting Date: July 28, 1:00 3:00



MEETING OBJECTIVES

- To review Draft Strategic Funding Proposal.
- To discuss next steps for TROC member review of draft report.
- To receive a briefing on modernization and efficiencies.



COMMISSION CHAIR'S OPENING REMARKS



Secretary of Transportation, Yassmin Gramian



SCHEDULE/MILESTONE REVIEW

March

Initiate strategic proposal and establish the need

April

Generate and evaluate options

May

Identify initial recommendations

June

- Complete recommendations and rationale
- Complete other sections of strategic proposal

July

- Review, revise and finalize report
- Submit to the Governor by August 1st

Upcoming Meeting Date: July 28



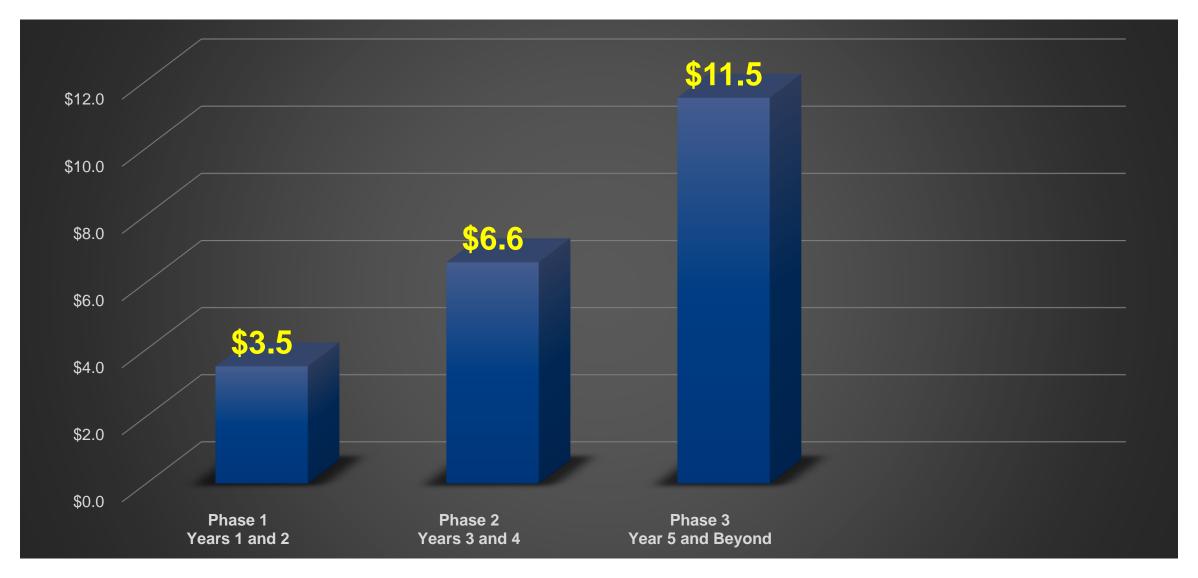
STRATEGIC FUNDING PROPOSAL – UPDATE AND REVIEW







ESTIMATED ADDITIONAL ANNUAL REVENUE IN BILLIONS





ROAD USER CHARGES

	Phase 1 Years 1 and 2	Phase 2 Years 3 and 4	Phase 3 Year 5 and Beyond
Mileage-Based User Fee (MBUF)	\$0	\$0	\$8,930,065,000
EV MBUF Pilot	\$2,000,000	\$2,121,800	\$2,251,018
Total Road User Charge Revenue	\$2,000,000	\$2,121,800	\$8,932,316,018



ROAD USER CHARGES

	Phase 1	Phase 2	Phase 3
	Years 1 and 2	Years 3 and 4	Year 5 and Beyond
Phase-out of Gas Tax with Full MBUF	\$0	\$0	-\$4,088,301,000



TOLLING

	Phase 1 Years 1 and 2	Phase 2 Years 3 and 4	Phase 3 Year 5 and Beyond
Corridor Tolling	\$0	\$2,444,940,000	\$2,543,716,000
Managed Lanes (Limited Lane Tolling)	\$0	\$260,100,000	\$0
Total Tolling Revenue	\$0	\$2,705,040,000	\$2,543,716,000



REDIRECTION OF FUNDING

	Phase 1	Phase 2	Phase 3
	Years 1 and 2	Years 3 and 4	Year 5 and Beyond
PA State Police Funding	\$673,000,000	\$609,000,000	\$545,000,000



FEES - INCREASE

	Phase 1 Years 1 and 2	Phase 2 Years 3 and 4	Phase 3 Year 5 and Beyond
Vehicle Registration Fee	\$800,000,000	\$832,320,000	\$865,946,000
Ad Valorem (Value-Based) Vehicle Tax	\$800,000,000	\$832,320,000	\$865,946,000
Reduction to Registration Fees with Ad Valorem	-\$350,000,000	-\$364,140,000	-\$378,851,000
Total Fees/Tax – Increased Revenue	\$1,250,000,000	\$1,300,500,000	\$1,353,041,000



FEES - INCREASE

	Phase 1 Years 1 and 2	Phase 2 Years 3 and 4	Phase 3 Year 5 and Beyond
Vehicle Lease Fee	\$67,000,000	\$69,707,000	\$72,523,000
Vehicle Rental Fee	\$60,450,000	\$62,892,000	\$65,433,000
Total Fees – Increase Revenue	\$127,450,000	\$132,599,000	\$137,956,000



FEES - NEW

	Phase 1 Years 1 and 2	Phase 2 Years 3 and 4	Phase 3 Year 5 and Beyond
Electric Vehicle Fee	\$4,650,000	\$4,939,000	\$5,242,000
Aircraft Registration Fee	\$320,000	\$333,000	\$346,000
Transportation Network Company Fee (Uber, Lyft, taxis, etc.)*	\$0	\$210,160,800	\$218,651,000
Goods Delivery Fee*	\$780,000,000	\$811,512,000	\$844,297,000
Total Fees – New Revenue	\$784,970,000	\$1,026,944,800	\$1,068,536,000

^{*}Includes local share



TAXES

	Phase 1 Years 1 and 2	Phase 2 Years 3 and 4	Phase 3 Year 5 and Beyond
Vehicle Sales Tax	\$550,000,000	\$572,220,000	\$595,338,000
Gas Tax (Index to Inflation)	\$75,000,000	\$204,000,000	\$386,000,000
Jet Fuel Tax	\$10,167,000	\$10,578,000	\$11,005,000
Total Tax Revenue	\$635,167,000	\$786,798,000	\$992,343,000



TAXES

Not included as revenue options:

- Corporate Income Tax
- Personal Income Tax
- Real Estate Transfer Tax





OTHER

Not projected as significant revenue options for transportation funding at present:

- Legalized recreational marijuana
- Gambling proceeds
- American Rescue Plan








LOCAL SOLUTIONS

Local Needs in Perspective

 Vast and aging transportation system of roads and bridges more extensive than the state-owned system.



- An estimated 78,000 linear miles of road and over 6,300 bridges (over 20 feet) managed by 2,560 municipalities.
- Unmet funding need estimated at \$3.9 billion in 2021.
- Multimodal facilities operated by regional or local authorities.



LOCAL SOLUTIONS

Funding Local Solutions

- Continue to share in liquid fuels tax.
- Phase in MBUF revenues to offset reductions in liquid fuels proceeds.
- Share in local package-delivery proceeds.
- Share in transportation network companies fees (TNCs).
- Opportunity for sales tax at county level.





TRANSPORTATION REVENUE OPTIONS COMMISSION



TROC – COST SAVING INITIATIVES AND STREAMLINED EFFICIENCIES

LARRY SHIFFLET, DEPUTY SECRETARY FOR PLANNING
MICHAEL KEISER, P.E. ACTING DEPUTY SECRETARY FOR HIGHWAY ADMINISTRATION
KURT MYERS, DEPUTY SECRETARY FOR DRIVER AND VEHICLE SERVICES

PENNDOT EFFICIENCIES

- State Transportation Innovation Council (STIC)
- Transportation Funding Advisory Commission (TFAC) Modernization Recommendations
- PennDOT Efficiencies Report https://www.penndot.gov/about-us/funding/Documents/TROC-Meeting_04-15-21/TROC_4-15-21_PennDOT-Efficiencies-Report.pdf
- Focus is on Continuous Improvement



TRAFFIC CONTROL ENFORCEMENT AND SAFETY

- Update traffic signals to LED and optimize timing
- Automate work zone traffic control
- Install red-light-running cameras
- Expand and update HOP permitting



PROJECT DELIVERY

- Bundle Individual Projects into Programs.
- When improving state highways, PennDOT would construct curb ramps compliant with the Americans with Disabilities Act at all affected cross-streets, and seek maintenance agreements with municipalities.
- PennDOT executes about 600 minor projects (such as small bridge repairs) each year. This option would streamline the required design submissions and reviews with consultants performing the work.
- Implement faster processes for testing and verifying performance of prospective materials and technologies while mitigating risk.



INTER-AGENCY COORDINATION & FINANCE

- Consolidate to a Statewide Traffic Management Center
- Service patrol advertising





DRIVER AND VEHICLE SERVICES

- Non-CDL Third Party Testing
- iPads at DLC's for Testing
- Opex 3 to 1
- Mobile Ticketing and Concierge Service



DRIVER AND VEHICLE SERVICES

- Re-Entry Program
- Elimination of License Plate Stickers
- Evaluate Opportunities and Transition of PennDOT Stand-Alone Photo Centers to Co-Located Centers
- Payment Cards at PennDOT Driver License Centers



DRIVER AND VEHICLE SERVICES

- Qmatic (computerized customer queuing system) Expansion
- Expressia Customer Feedback Units
- Green Initiative Paperless Publications
- Green Initiative Implement Environmentally "green" Products, Processes, and/or Services at Driver License and Photo Center Facilities



DRAFT DOCUMENT REVIEW

Proposal Review

- Initial draft to TROC members Thursday, July 15
 - Report cover
 - Strategic funding proposal table
 - Draft report
- Comments requested by Monday, July 19
 - General comments by email
 - Proposed track changes edits and comments in report
- Comments will be addressed as part of second draft preparation
- Final draft review (Work Group Leaders' meeting) on Friday, July 23



DRAFT DOCUMENT REVIEW

TROC Member Comments

- Level of support
- Conditions or qualifications
- Additional comments or statements



MEETING SUMMARY AND PUBLIC COMMENTS





COMMISSION CHAIR'S CLOSING REMARKS



Secretary of Transportation, Yassmin Gramian



TRANSPORTATION REVENUE OPTIONS COMMISSION







